

22-23 Climate Survey for Students

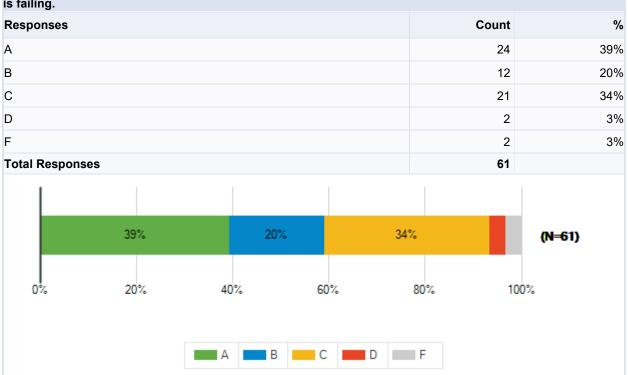
Survey Results

Smith Elementary

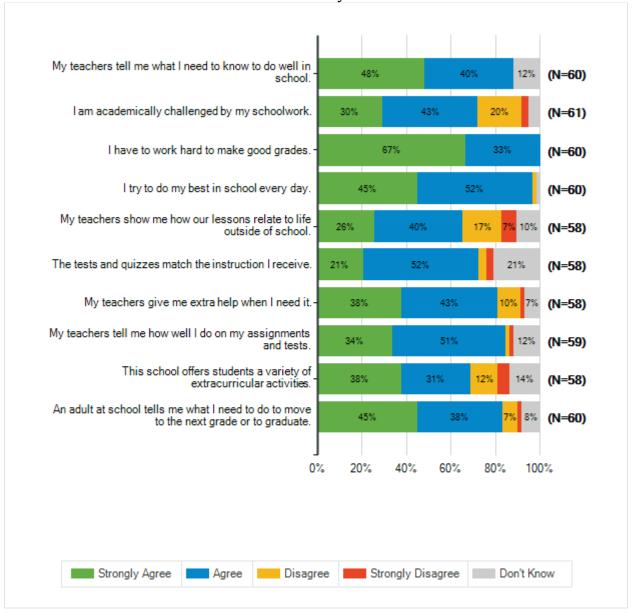
Lamar Consolidated ISD February 1 - March 21, 2023



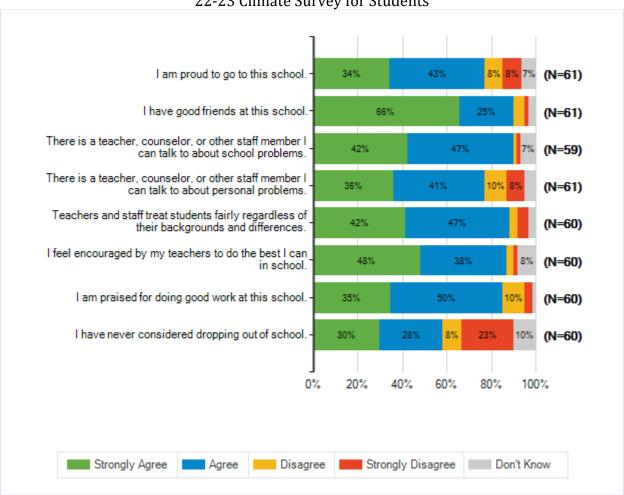
Students receive grades of A, B, C, D or F to report the quality of their work. What grade would you give the overall quality of the education at your school? On this scale, A represents outstanding, C is average and F is failing.



&r	nbsp						
Нс	ow strongly do you agree or d	lisagree wit	h each of th	e following sta	atements?		
		Strongly Agree	Agree	Disagree	Strongly Disagree	Don't Know	Total Responses
	My teachers tell me what I	29	24	0	0	7	
(a)	need to know to do well in school.	48%	40%	0%	0%	12%	60
	Laws and desirable about a second	18	26	12	2	3	
(b)	I am academically challenged by my schoolwork.	30%	43%	20%	3%	5%	61
	I have to work hard to make	40	20	0	0	0	
(c)	good grades.	67%	33%	0%	0%	0%	60
	I try to do my hest in school	27	31	1	0	1	
(d)	I try to do my best in school every day.	45%	52%	2%	0%	2%	60
	My teachers show me how	15	23	10	4	6	
(e)	our lessons relate to life outside of school.	26%	40%	17%	7%	10%	58
	The tests and quizzes match	12	30	2	2	12	
(f)	the instruction I receive.	21%	52%	3%	3%	21%	58
	My teachers give me extra	22	25	6	1	4	
(g)	help when I need it.	38%	43%	10%	2%	7%	58
	My teachers tell me how well	20	30	1	1	7	
(h)	I do on my assignments and tests.	34%	51%	2%	2%	12%	59
	This school offers students a	22	18	7	3	8	
(i)	variety of extracurricular activities.	38%	31%	12%	5%	14%	58
	An adult at school tells me	27	23	4	1	5	
(j)	what I need to do to move to the next grade or to graduate.	45%	38%	7%	2%	8%	60



&r	nbsp						
Но	ow strongly do you agree or d	lisagree wit	h each of th	e following st	atements?		
		Strongly Agree	Agree	Disagree	Strongly Disagree	Don't Know	Total Responses
	I am proud to go to this	21	26	5	5	4	
(a)	school.	34%	43%	8%	8%	7%	61
	I have good friends at this	40	15	3	1	2	
(b)	school.	66%	25%	5%	2%	3%	61
	There is a teacher, counselor,	25	28	1	1	4	
(c)	or other staff member I can talk to about school problems.	42%	47%	2%	2%	7%	59
	There is a teacher, counselor, or other staff member I can	22	25	6	5	3	
(d)	talk to about personal problems.	36%	41%	10%	8%	5%	61
	Teachers and staff treat	25	28	2	3	2	
(e)	students fairly regardless of their backgrounds and differences.	42%	47%	3%	5%	3%	60
	I feel encouraged by my	29	23	2	1	5	
(f)	teachers to do the best I can in school.	48%	38%	3%	2%	8%	60
	Lam praiged for daing good	21	30	6	2	1	
(g)	I am praised for doing good work at this school.	35%	50%	10%	3%	2%	60
	I have never considered	18	17	5	14	6	
(h)	dropping out of school.	30%	28%	8%	23%	10%	60

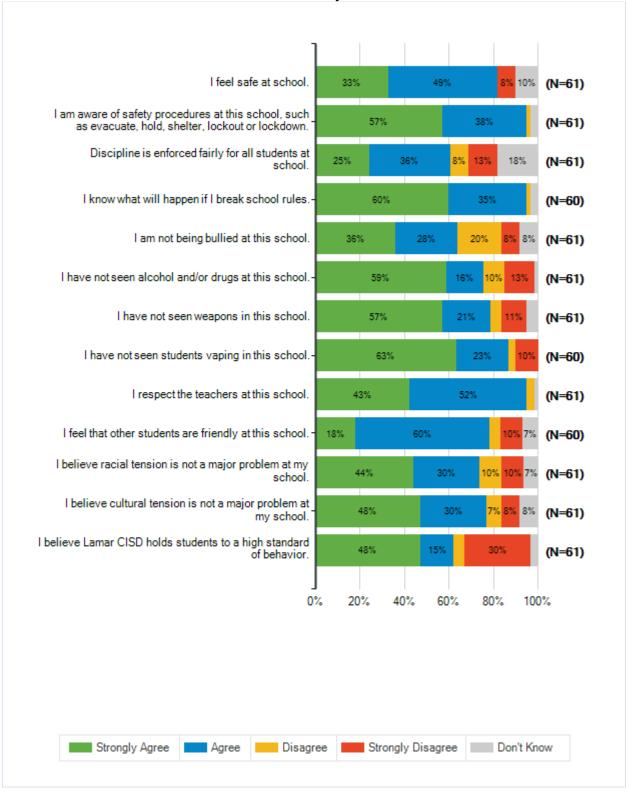


H٠	ow strongly do you agree or d	lisagree wit	h each of the	following et	atements?		
	ow strongly do you agree or d	Strongly Agree	Agree	Disagree	Strongly Disagree	Don't Know	Total Response
	I receive support that	17	32	4	2	5	
(a)	addresses my individual needs.	28%	53%	7%	3%	8%	60
	I receive the support I need to	30	22	2	3	4	
(b)	prepare for the next grade level/life after high school.	49%	36%	3%	5%	7%	61
		28	24	4	1	4	
(c)	My teacher(s) is/are available when needed.	46%	39%	7%	2%	7%	61
		6	25	18	5	6	
(d)	I adapt to changes easily.	10%	42%	30%	8%	10%	60
		10	18	12	10	10	
(e)	I handle frustrations well.	17%	30%	20%	17%	17%	60
	I can complete all my	10	19	9	3	20	
(f)	assignments in a timely manner.	16%	31%	15%	5%	33%	61
	I receive support that addres I receive the support I ne		for the next	28%	53%		N=60) N=61)
	My teacher(s) is/are	e available wh	hen needed	46%	39%	7% 7% (N=61)
	1	adapt to char	nges easily10	0% 42%	30%	8% 10% (N=60)
		l handle frustr	rations well.	17% 30%	20%	17% 17% (N=60)
	I can complete all my assignr	ments in a tim	ely manner	16% 31%	15%	33%	N=61)
			0%	20% 4	40% 60%	80% 100%	,
	Strongly Agree	Agree	Disagree	Strong	gly Disagree	Don't Knov	v

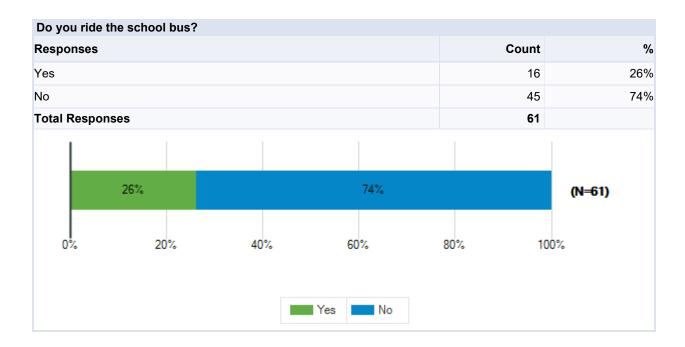
&r	bsp						
Нс	ow strongly do you agree or d	lisagree with	each of the	following sta	atements?		
		Strongly Agree	Agree	Disagree	Strongly Disagree	Don't Know	Total Responses
	A principal, teacher, guidance counselor, or college &	0	0	0	0	0	
(a)	career facilitator has given me advice on how to apply for scholarships.	0%	0%	0%	0%	0%	0
	A principal, teacher, guidance counselor, or college & career facilitator has given	0	0	0	0	0	
(b)		0%	0%	0%	0%	0%	0
	A principal, teacher, guidance counselor, or college &	0	0	0	0	0	
(c)	career facilitator has explored post-high school career and education paths with me.	0%	0%	0%	0%	0%	0
	TI	here were n	o response	es to this qu	iestion.		

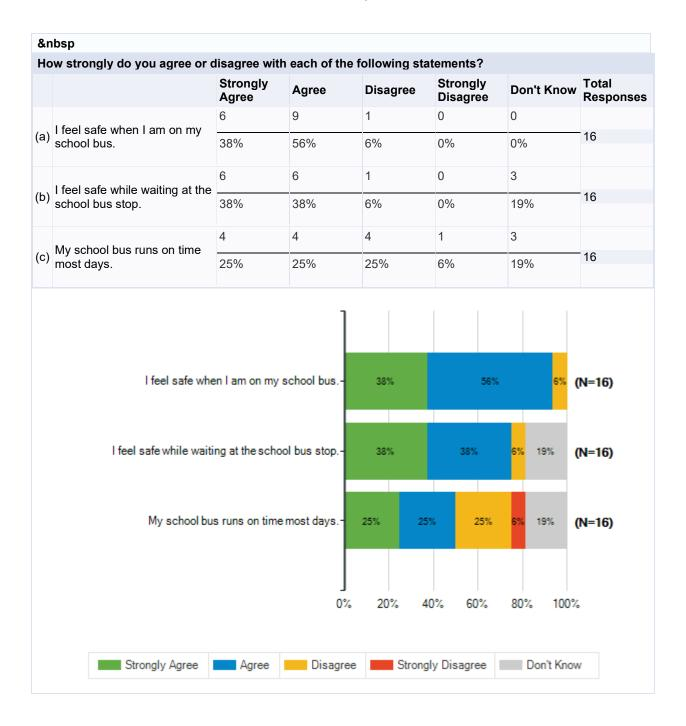
	o og., ao you ag. co o. a	lisagree wit	h each of the	e following st	atements?		
		Strongly Agree	Agree	Disagree	Strongly Disagree	Don't Know	Total Responses
	Mr. namanta/mr. andiana andr. ma	24	30	3	1	3	
a)	My parents/guardians ask me about my day at school.	39%	49%	5%	2%	5%	61
	My parents/guardians	12	22	18	4	4	
၁)	participate in school activities with me.	20%	37%	30%	7%	7%	60
	My parents/guardians	16	27	5	0	13	
c)	communicate with my teachers about how I am doing in school.	26%	44%	8%	0%	21%	61
	My parents/guardians or	23	25	10	3	0	
d)	other family members help me with my homework if I ask.	38%	41%	16%	5%	0%	61
	My parents/guardians ask me	e about my da	ay at school	39%	49%		(N=61)
				39%	49%		(N=61)
	My parents/guardians ask me My parents/guardians partic						(N=61) (N=60)
	My parents/guardians partion My parents/guardians comm	cipate in scho	ool activities with me.			30% 7% 7% (
	My parents/guardians partic My parents/guardians comm about to My parents/guardians or other	cipate in scho unicate with now I am doir	ool activities with me. my teachers ng in school.	20% 3	7%	30% 7% 7% ((N=60)
	My parents/guardians partic My parents/guardians comm about to My parents/guardians or other	cipate in scho unicate with now I am doir	ool activities with me. my teachers ng in school.	20% 3	7%	30% 7% 7% ((N=60) (N=61)
	My parents/guardians partic My parents/guardians comm about to My parents/guardians or other	cipate in scho unicate with now I am doir	ool activities with me. my teachers ng in school. ers help me work if I ask.	20% 3 26%	7% 44% 41%	30%	(N=60) (N=61) (N=61)
	My parents/guardians partic My parents/guardians comm about to My parents/guardians or other	cipate in scho unicate with now I am doir	ool activities with me. my teachers ng in school.	20% 3 26%	7%	30% 7% 7% ((N=60) (N=61) (N=61)

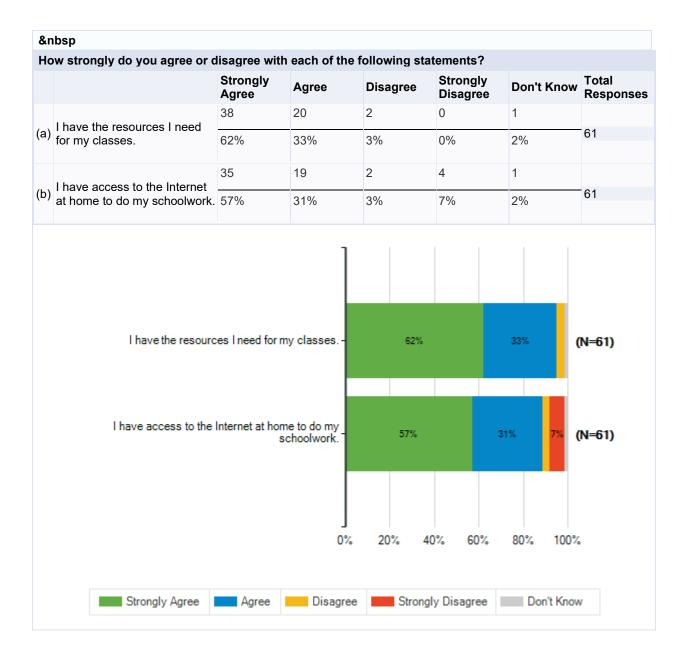
&n	bsp						
Но	w strongly do you agree or d	isagree witl	h each of th	e following sta	atements?		
		Strongly Agree	Agree	Disagree	Strongly Disagree	Don't Know	Total Responses
		20	30	0	5	6	
(a)	I feel safe at school.	33%	49%	0%	8%	10%	61
	I am aware of safety procedures at this school,	35	23	1	0	2	
(b)	such as evacuate, hold, shelter, lockout or lockdown.	57%	38%	2%	0%	3%	61
	Districtions in surfaces of faints	15	22	5	8	11	
(c)	Discipline is enforced fairly for all students at school.	25%	36%	8%	13%	18%	61
	I know what will happen if I	36	21	1	0	2	
(d)	break school rules.	60%	35%	2%	0%	3%	60
	I am not being bullied at this	22	17	12	5	5	
(e)	school.	36%	28%	20%	8%	8%	61
	I have not seen alcohol	36	10	6	8	1	
(f)	and/or drugs at this school.	59%	16%	10%	13%	2%	61
	I have not seen weapons in	35	13	3	7	3	
(g)	this school.	57%	21%	5%	11%	5%	61
	I have not each students	38	14	2	6	0	
(h)	I have not seen students vaping in this school.	63%	23%	3%	10%	0%	60
	I respect the teachers at this	26	32	2	0	1	
(i)	school.	43%	52%	3%	0%	2%	61
	I feel that other students are	11	36	3	6	4	
(j)	friendly at this school.	18%	60%	5%	10%	7%	60
	I believe racial tension is not	27	18	6	6	4	
(k)	a major problem at my school.	44%	30%	10%	10%	7%	61
(1)	I believe cultural tension is	29	18	4	5	5	
(I)	not a major problem at my school.	48%	30%	7%	8%	8%	61
	I believe Lamar CISD holds	29	9	3	18	2	
(m)	students to a high standard of behavior.	48%	15%	5%	30%	3%	61

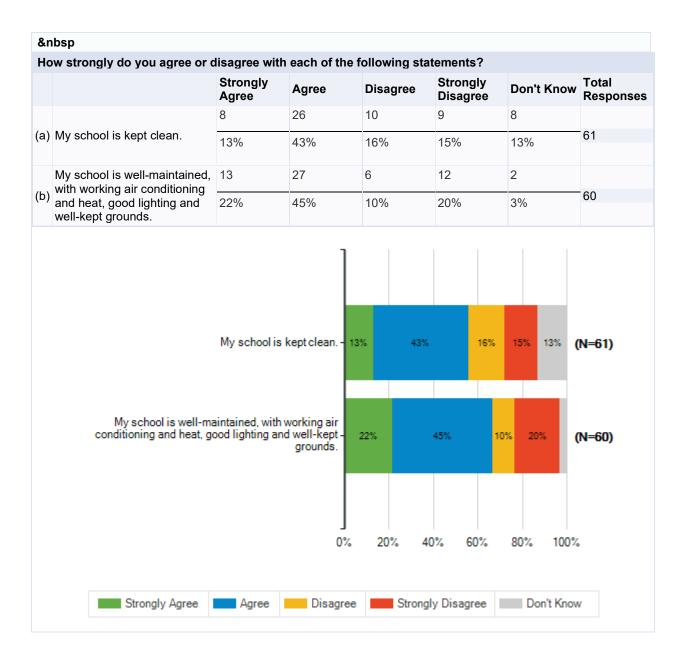


		Strongly	Agree	Disagree	Strongly	Don't Know	Total
If I tell	a teacher or other adult	Agree	20	1	Disagree 2	8	Responses
414							61
to help	erson will do something	49%	33%	2%	3%	13%	
Studo	nts here make it clear	16	19	8	7	11	
that bu	ullying is not tolerated.	26%	31%	13%	11%	18%	61
T l-	b b it -l	34	21	1	2	3	
that bu	ers here make it clear ullying is not tolerated.	56%	34%	2%	3%	5%	61
	If I tell a teacher or oth bullying me, that person v			49%	33%	13%	(N=61)
		will do someth	ning to help.	49%	33% 31% 13%		(N=61) (N=61)
	bullying me, that person v	will do someth	llying is not tolerated.		31% 13%	11% 18%	
	bullying me, that person v Students here make it	will do someth	llying is not tolerated.	26%	31% 13%	11% 18%	(N=61)



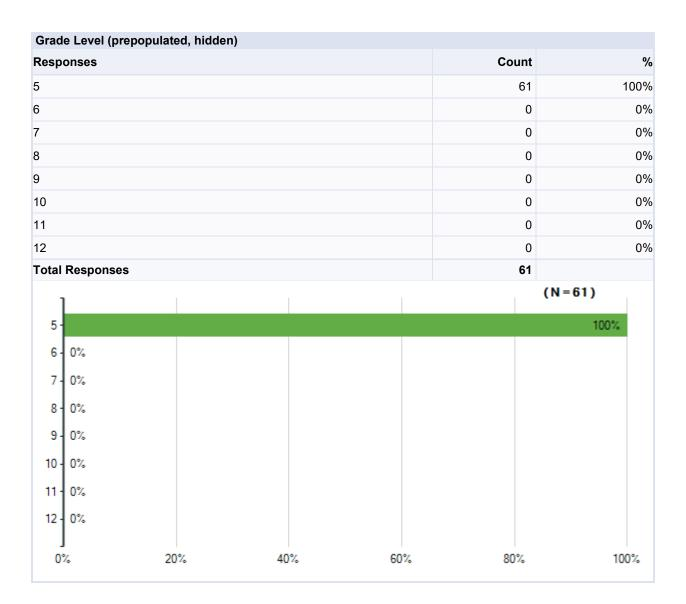


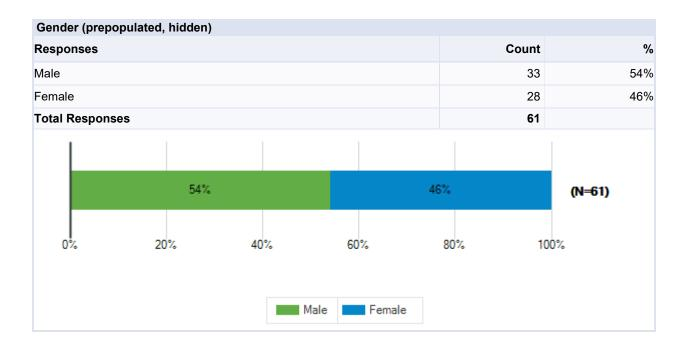


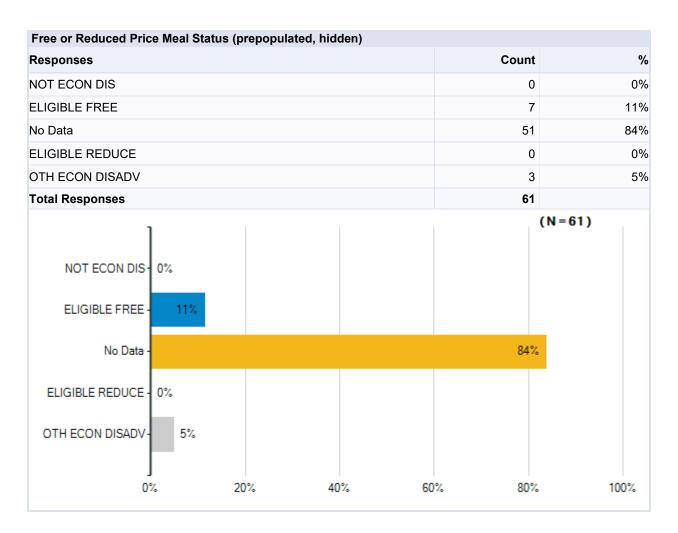


Overall Perceptions of Equity Thinking about Lamar CISD, how strongly do you agree or disagree with each of the following statements? **Strongly** Strongly **Total** Agree Disagree **Don't Know** Agree Disagree Responses 26 30 0 0 5 All students have equitable (a) access and opportunity to 61 43% 0% 49% 0% 8% succeed. 13 16 1 30 1 The district distributes (b) resources equitably to all 61 21% 26% 2% 2% 49% schools in the district. The campus equitably 31 21 0 2 7 represents students and (c) families of diverse 61 51% 34% 0% 3% 11% backgrounds. 19 27 0 0 15 (d) Curriculum materials are culturally diverse. 61 31% 44% 0% 0% 25% All students have equitable access and opportunity to 43% 49% (N=61)succeed. The district distributes resources equitably to all 26% 49% (N=61)schools in the district. The campus equitably represents students and families 51% 11% (N=61)of diverse backgrounds. Curriculum materials are culturally diverse. -31% 25% (N=61)0% 20% 40% 60% 80% 100% Strongly Agree Agree Disagree Strongly Disagree Don't Know

Culture and Climate Thinking about your school, how strongly do you agree or disagree with each of the following statements? Strongly Strongly Total Agree Disagree **Don't Know** Agree Disagree Responses 26 31 0 3 1 School leaders and staff at (a) my school are welcoming to 61 43% 51% 2% 0% 5% families of all cultures. 3 School leaders and staff at 28 30 0 0 my school are welcoming to 61 families of all economic 46% 49% 0% 0% 5% backgrounds. School leaders and staff at 27 31 1 1 1 my school are welcoming to (c) families of all 61 44% 51% 2% 2% 2% races/ethnicities. 23 34 0 0 4 School leaders and staff at (d) my school are welcoming to 61 38% 56% 0% 0% 7% families of all religions. School leaders and staff at 27 29 0 0 5 my school are welcoming to families who speak 61 44% 48% 0% 0% 8% languages other than English. School leaders and staff at my school are welcoming to 43% 51% (N=61)families of all cultures. School leaders and staff at my school are welcoming to 46% 49% (N=61)families of all economic backgrounds. School leaders and staff at my school are welcoming to 44% 51% (N=61)families of all races/ethnicities. School leaders and staff at my school are welcoming to 38% 56% (N=61)families of all religions. School leaders and staff at my school are welcoming to 44% 48% (N=61)families who speak languages other than English. 0% 20% 40% 60% 80% 100% Strongly Agree Agree Disagree Strongly Disagree



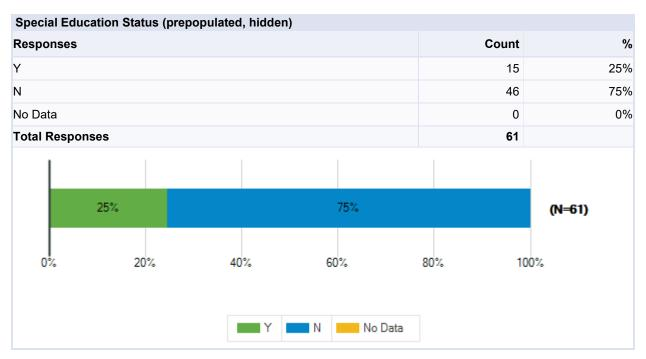


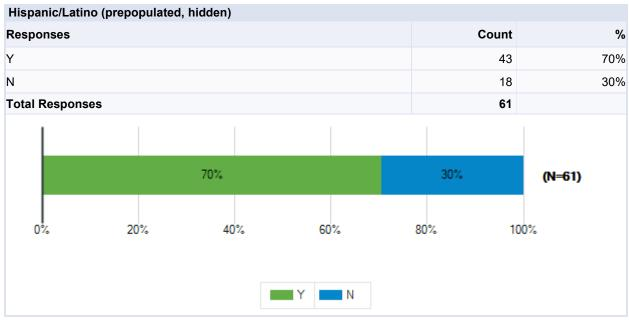


Language Spoken at Home(prepopulated, hidden) Responses	Count	%
AFRIKAANS	0	0%
AKAN	0	0%
ALBANIAN, TOSK	0	0%
AMHARIC	0	0%
ARABIC	0	0%
BALINESE	0	0%
BENGALI	0	0%
BOSNIAN	0	0%
BURMESE	0	0%
CAMBODIAN	0	0%
CANTONESE	0	0%
CEBUANO	0	0%
CHAOCHOW/TEOCHIU	0	0%
CHINESE	0	0%
CROATIAN	0	0%
CROW	0	0%
CZECH	0	0%
EFIK	0	0%
ENGLISH	33	54%
ESKIMO	0	0%
ESTONIAN	0	0%
ETHIOPIC	0	0%
EWE	0	0%
FARSI	0	0%
FINNISH	0	0%
FRENCH	1	2%
FUKIEN/HOKKIEN	0	0%
GERMAN	0	0%
GUJARATI	0	0%
HAINANESE	0	0%
HAITIAN-CREOLE	0	0%
HAKKA	0	0%
HAUSA	0	0%
HEBREW	0	0%
HINDI	0	0%
HUNGARIAN	0	0%
IBO/IGBO	0	0%
ILONGGO	0	0%

22 25 diffiate but vey for beautifies		
INDONESIAN	0	0%
ITALIAN	0	0%
JAPANESE	0	0%
KACHE	0	0%
KONKANI	0	0%
KOREAN	0	0%
KRIO	0	0%
KURDISH	0	0%
LAOTIAN	0	0%
LINGALA	0	0%
LITHUANIAN	0	0%
LUGANDA	0	0%
MALAY	0	0%
MALAYALAM	0	0%
MANDARIN	0	0%
MANDE	0	0%
MARATHI	0	0%
NATIVE AMERICAN LANGUAGES	0	0%
NEPALI	0	0%
NORWEGIAN	0	0%
No Data	0	0%
ORIYA	0	0%
OTHER LANGUAGES	0	0%
PANJABI	0	0%
PASHTO	0	0%
PILIPINO	0	0%
POLISH	0	0%
PORTUGUESE	0	0%
RUSSIAN	0	0%
SAMOAN	0	0%
SERBIAN	0	0%
SHANGHAI	0	0%
SHONA	0	0%
SIKKIMESE	0	0%
SINDHI	0	0%
SINHALESE	0	0%
SOMALI	0	0%
SOTHO	0	0%
SPANISH	27	44%
SWAHILI	0	0%
SWEDISH	0	0%

TAIWANESE/FORMOSAN/MIN NAN	0	0%
TAMIL	0	0%
TELUGU	0	0%
THAI	0	0%
TIBETAN	0	0%
TIGRINYA	0	0%
TIWA	0	0%
TURKISH	0	0%
UKRAINIAN	0	0%
URDU	0	0%
VIETNAMESE	0	0%
YORUBA	0	0%
Total Responses	61	





Responses White	Count	%
White		
	37	61%
Asian	0	0%
American Indian or Alaskan Native	6	10%
Black or African American	15	25%
Native Hawaiian or Other Pacific Islander	3	5%
Total Responses	61	
White - Asian - 0% American Indian or Alaskan Native - 10% Black or African American - 25% Native Hawaiian or Other Pacific Islander - 5%	61%	(N=61)

